

Mobile Application Overview

for

Uttar Pradesh Micro Irrigation Project

**Amor Innovations** 



Welcome to MOBILE APP Demo!



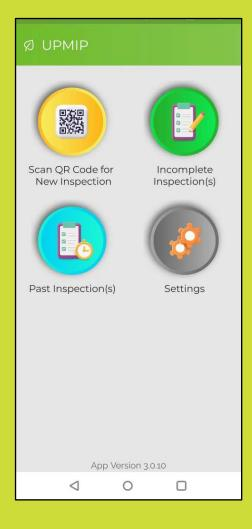


**SCAN QR CODE** - To scan the QR code from the Trial Run form and update data for that inspection.

**INCOMPLETE INSPECTIONS** – To view/submit incomplete inspections.

**PAST INSPECTIONS** – To view a listing of all submitted inspections.

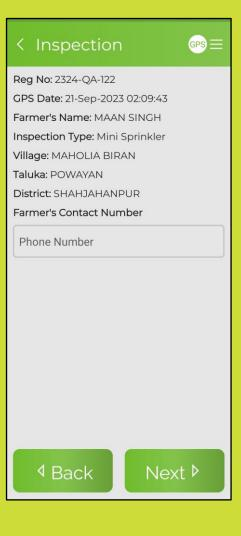
**SETTINGS** – To configure camera and storage options.





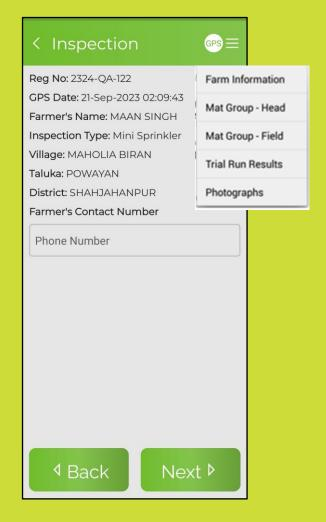
## TRIAL FORM FARMER INFO

This screen is shown after the QR CODE is scanned. It includes the Farm profile i.e. general information regarding the registration no, farmer, supplier and location of the farm.





Menu that assists in navigation.





## MAT GROUP-HEAD

This screen lists all items from the Mat Group – Head.

# **Functions:**

- Search Item
- Check all "OK"





## MAT GROUP-FIELD

This screen lists all items from the Mat Group – Head.

# **Functions:**

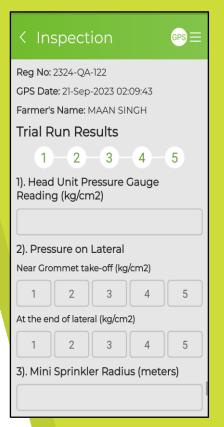
- Search Item
- Check all "OK"





## TRIAL RUN RESULTS

Fill-in all the data as per the trial run results.

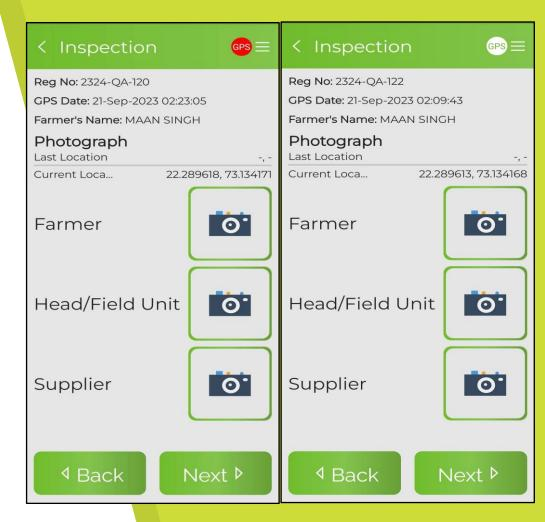






Lastly, the inspector takes one or more **Photographs** of:

- Farmer
- Head/Field Unit
- Supplier





Inspector can choose to *Submit*Now or *Submit Later*.


Screen also lists all items where the Qty was changed from default.





# **INCOMPLETE INSPECTIONS**

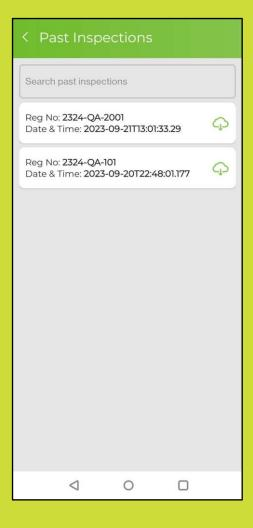
This screen shows all the incomplete inspections. The inspector can simply go to edit and resume from where they left.





# **PAST INSPECTIONS**

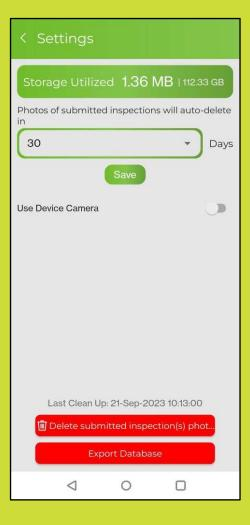
This screen shows a list of all the past inspections completed by the inspector.





# **SETTINGS**

This screen allows selection of the camera and storage of photos data.





THANK YOU!